
SPECIFICATIONS

Model				U48-4			
Type of ROPS/	OPG (Top Guard Level I)	*		Canopy / Cab			
Type of tracks				Rubber / Steel			
	Model			Kubota V2607-DI			
Engine	Output (SAEJ 1995 gross) HP (kW) / r			41.8 (31.2) / 2200			
	Output (SAEJ 1349 net) HP (I		P (kW) / rpm	40.2 (30.0) / 2200			
	Displacement		СС	2615			
	Overall length		mm	5330			
Dimensions	Overall height	Canopy / Cab	mm	2550 / 2550			
Dimensions	Overall width		mm	1960			
	Min. ground clearance		mm	310			
I hadaa dia	Pump capacity		ℓ/min	118.8			
Hydraulic system	Auxiliary hydraulic flow	Left / Right	ℓ/min	37 / 70			
System	Max. breakout force	Bucket / Arm	kgf	3360 / 2245			
	Travel speed	Rubber Low / High	km/h	2.8 / 4.9			
		Steel Low / High	km/h	2.6 / 4.6			
Duite a sestana	Max. traction force	Low speed	kgf	5440			
	Tumbler distance		mm	1990			
Drive system	Crawler length		mm	2500			
	Shoe width	Rubber / Steel	mm	400			
	Ground contact	Rubber Canopy / Cab	kPa	26.9 / 27.4			
	pressure	Steel Canopy / Cab	kPa	27.4 / 27.9			
Swing system	Unit swing speed		rpm	9.3			
	Boom swing angle	Left / Right	degree	70 / 55			
Blade	Dimensions	Width	mm	1960			
	Dimensions	Height	mm	410			
	Max. lift above ground		mm	440			
	Max. drop below ground		mm	410			
Hydraulic oil (Reservoir / System) ℓ				45 / 79			
Fuel reservoir ℓ				68			
Operating weight (Including operator's weight @ 75 kgs)		Rubber kgs		4760 / 4850			
		Steel	kgs	4845 / 4935			

^{*} OPG (Top Guard Level I) in accordance with ISO10262 is equivalent in definition to FOPS (Falling Object Protective Structure). The company reserves the right to change the above specifications without notice. This brochure is for descriptive purposes only. Please contact your local Kubota dealer for warranty infomation. For your safety, Kubota strongly recommends the use of a Rollover Protective Structure (ROPS) and seat belt for almost all applications.

DIMENSIONS





©2019 Kubota Corporation

Unit: mm

Kubota

Kubota Australia Pty Ltd 25-29 Permas Way, Truganina VIC, 3029 Australia Freecall: 1800-334-653 Email: sales@kubota.com.au

Web Site: http://www.kubota.com.au

Kubota New Zealand Limited

Freecall: 0800-582-682 Email: sales@kubota.com.au

Web Site: http://www.kubota.co.nz





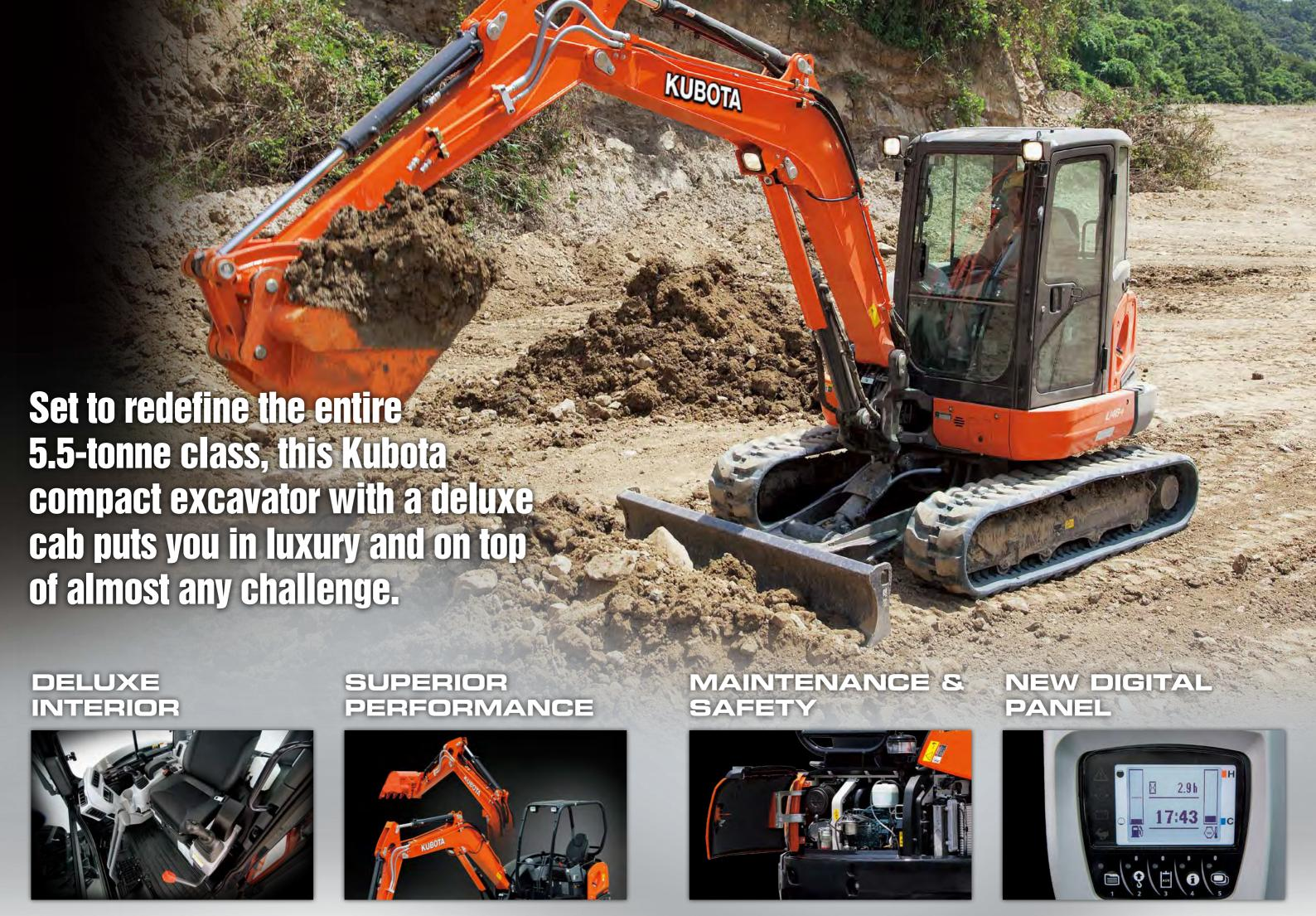
For Earth, For Life Kubota

KUBOTA COMPACT EXCAVATOR

U48-4

Superior 4.8-tonne tight tail swing excavator with the power and flexibility to work wonders in narrow spaces.





DELUXE INTERIOR

On the U48-4, your comfort truly comes first. The luxurious cab features a wider entrance, generous legroom and a deluxe seat. The Roll-over Protective Structure





A. Deluxe Suspension Seat

Designed and engineered to fit better and to keep you working longer comfortably, Kubota's highback suspension seat reduces strain and minimizes operator fatique. It reclines to accommodate your individual posture, and offers weight compensation, firm arm rests and retractable seat belts.

B. Wrist Rest

Thoughtfully designed wrist rests enhance operation and reduce operator fatigue.

Cup Holder

With the convenience of a bigger cup holder, you can quench your thirst and work longer without leaving the cab.

D. 2-speed Travel Switch

By placing the 2-speed travel switch on the dozer lever, dozing operations can be done faster and easier.



E. Air Conditioning

The overall air circulation in the cab has been improved, thanks to a stronger cooling/heating unit and the positioning of six vents around the operator to offer better all-round comfort.



Easy-open Front Slide Window

Unlike many excavator windows, the front glass window of the U48-4 opens with ease. Just flip the latches on the window sides and slide it up. A gasassist mechanism makes this action almost effortless.



The U48-4 features a much wider door and more ample foot space, making it a breeze to get on and off the excavator.

All-round visibility is greatly enhanced with the wellpositioned side and rear view mirrors.



The Two-Pattern Selection System positioned under the seat allows the operator to shift control styles conveniently while seated. A simple turn of a switch is all it takes to select between the ISO pattern and the SAE backhoe pattern.



SUPERIOR PERFORMANCE

Combining the power for demanding jobs and the versatility to work in any condition, the Kubota U48-4 is ready to take on most challenges. It's designed with excellent stability to work with a variety of attachments. Versatility is greatly enhanced with precise oil flow control for auxiliary circuits. With upgraded digging and lifting power, smoother travel performance and improved versatility, this Kubota truly has it all.

The U48-4 is powered by Kubota's impressive 41.8 HP direct injection engine. Engineered with the power to maximise digging and lifting performance, it also delivers minimised noise, vibration and fuel consumption.



Adjustable Maximum Oil Flow Control For Auxiliary Circuits 1 & 2

The maximum oil flow settings of both circuits are conveniently adjustable from the digital panel – no additional tools or complex manual adjusting procedures are necessary. You can even program up to five oil flow rates corresponding to specific attachments into memory on the digital panel.





Kubota's improved 1-pump load sensing hydraulic system ensures smoother operation, regardless of load size. It allows hydraulic oil to flow according to the specific range of the operator's lever motion. The result is greater fuel economy and smoother travelling.

The auto-shift system enables automatic travel shift from high to low depending on traction effort and terrain. This gives smoother simultaneous operations when dozing and turning.



KUBOTA

The U48-4 features a significantly improved boom lifting capacity.

Featuring increased maximum high and low travel speeds of 4.9 km/h and 2.8 km/h respectively, the U48-4 truly takes productivity to new heights.

The traction, when operating in low speed, has been increased to 5,440 kgf. This helps ensure an efficient and productive day on the job.

The float function is a standard feature on the U48-4. Ground finishing work can be completed quickly without the need to adjust the dozer height. Simply travel backwards with the dozer in the float position.



With its counterweight protruding a mere 10 mm, this tight tail swing model proves to be highly versatile when undertaking operations wherever space is confined.





Enhanced Digging Force

even in the toughest conditions.

The U48-4 delivers an impressive bucket

well-balanced arm and bucket allow the

operator to dig faster and more efficiently

digging force of 3,360 kgf. Its powerful and

One-sided Engine Maintenance

Kubota has made routine maintenance extremely simple by consolidating primary engine components onto one side for easier access. Engine and other vital components can be inspected quickly and easily.

- A. Dual Element Air Cleaner
- **B.** Water Separater
- **C.** Fuel Filter
- Starter Motor
- **E.** Alternator



Tool Box

A large tool box is positioned within the side bonnet so necessary tools for small checkups are always within easy reach.



Refuellin

When refuelling, simply press the refuelling signal button to monitor the progress. The beeping signal accelerates as the fuel approaches full and thus avoiding spillage.



MAINTENANCE S SAFETY

Although your Kubota excavator is state-of-the-art, its maintenance doesn't get much easier. Thanks to the full-opening rear and right side bonnets, engine, control valves and various components are accessible for easy inspection and repair.

Steel Panels

The U48-4 features long-lasting side panels that open easily for quick inspection and routine maintenance. The panels are located inside the counterweight edge for protection and durability.

Pre Cleaner

The built-in pre cleaner will help protect the engine during extremely dirty or dusty operations.

Parking Brak

A travel negative brake comes as a standard safety feature on the U48-4 for added peace of mind during transportation or parking on hilly areas.

Grease Gun Holder

A convenient space within the side bonnet is designed to keep the grease gun handy for daily servicing.





NEW DIGITAL PANEL

Standard Mode

Following the excellence of Kubota's Intelligent Control System, the new digital panel puts convenience at the operator's fingertips. Featuring easier button operation, the userfriendly digital panel is positioned to the front right corner of the operator. This operatorfacing wider display greatly improves visibility. With easier access, simpler settings, easy-toread indicators and alerts, you'll always be aware of the excavator's functioning status.

Operation History Record

Operation history is automatically recorded on the U48-4. You can trace back up to 90 days of the machine's usage dates by simply checking the built-in calendar.









Warning Mode



C. Clock

A. Hour Meter

B. Coolant Temperature

Operation History Record



15 29

Max. Oil Flow Setting (AUX1 and AUX2)

Convenient Pre-installed Attachment Icons



AUX (Standard)



Auger



Tilt Bucket



Grapple



Breaker



Rotary Grapple



Clamshell



Brush Cutter

U48-4 OPTIONS

STANDARD EQUIPMENT

Safety system

- Engine start safety system
- Travel motor with disc brake
- Swivel motor with disc brake
- All hydraulic control

Working equipment

- Auxiliary circuits 1 and 2
- 2 working lights on cab and 1 light on the boom
- Canopy lights
- Travel alarm
- Float blade

Operator's space

- ROPS/OPG (Top Guard Level I) canopy and cab
- Weight-adjustable full suspension seat
- Retractable seat belt
- Hydraulic pilot control levers with arm rests
- Travel levers with foot pedals

- Two pattern selection system
- Digital panel
- 12V power source
- Cup holder
- Horn

Engine/Fuel system

- Double element air filter
- Auto idling system
- Water separator with drain cock

Undercarriage

- 400 mm rubber track
- 1 × upper track roller
- 4 double-flange track rollers on each side
- 2-speed travel switch on dozer lever
- 2-speed travel with auto-shift

Hvdraulic system

- Pressure accumulator
- Hydraulic pressure checking ports Straight travel circuit

- Third line hydraulic return
- 1-pump load sensing system
- Adjustable maximum oil flow on auxiliary hydraulic circuits 1 and 2

Others

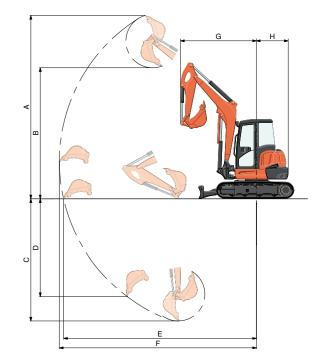
- Tool box
- Grease dun holder
- Pre-cleaner

OPTIONAL EQUIPMENT

- Cab with A/C
- Rear working lights
- Beacon lights

WORKING RANGE

М	U48-4		
Max. digging height		mm	5440
Max. dumping height		mm	3770
Max. digging depth		mm	3380
Max. vertical digging	depth	mm	2670
Max. digging radius a	at ground	mm	5710
F Max. digging radius			5850
Min. turning radius	W/O swing	mm	2390
	W swing	mm	1960
H Min. tail turning radius			990
	Max. digging height Max. dumping height Max. digging depth Max. vertical digging Max. digging radius a Max. digging radius Min. turning radius	Max. dumping height Max. digging depth Max. vertical digging depth Max. digging radius at ground Max. digging radius Min. turning radius W/O swing W swing	Max. digging height mm Max. dumping height mm Max. digging depth mm Max. vertical digging depth mm Max. digging radius at ground mm Max. digging radius mm



LIFTING CAPACITY

LIFT POINT HEIGHT (m)		INT	LIFTING CAPACITY OVER-FRONT BLADE DOWN unit = kg			LIFTING CAPACITY OVER-SIDE unit = kg					
			LIFT POINT RADIUS (m)			LIFT POINT RADIUS (m)					
			3	4	MAX	3	4	MAX			
		3	-	790	810	-	640	500			
		2	1190	910	820	960	610	430			
		1	1610	1070	850	880	580	410			
	GL	0	1750	1150	880	840	560	430			

